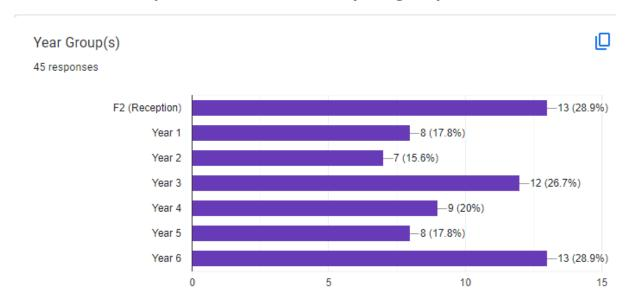


Gayton Primary School Spring term parental survey results 2023

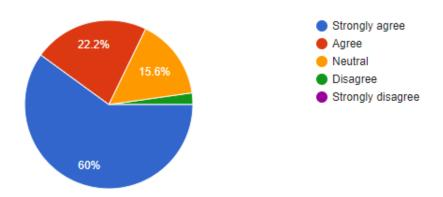
45 responses in total were received for the survey.

Overview of responses from different year groups.



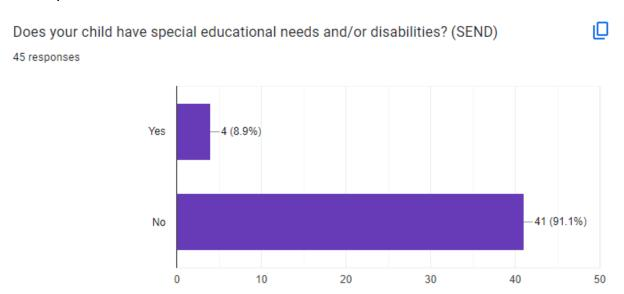
Qu 1) When I have raised concerns with the school, they have been dealt with properly.

82.2% of parents agreed that when concerns had been raised, they had been dealt with properly.



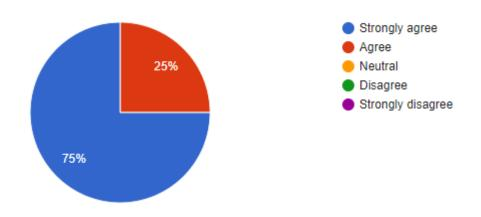
Qu 2) Does your child have special educational needs and/or disabilities?

91.1% of parents who responded to the survey said that their child did not have special educational needs or disabilities.



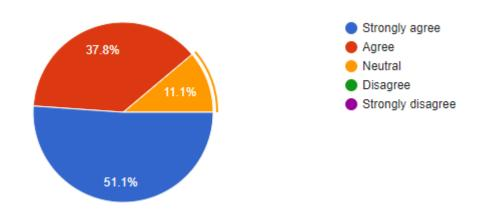
Qu 3) My child has SEND and the school gives them the support they need to succeed.

100% of the parents said that their SEND child was given the support to succeed.



Qu 4) The school has high expectations for my child.

88.9% of parents agreed that the school has high expectations for their child.



Qu 5) My child does well at this school.

97.8% of parents agreed that their child does well at Gayton Primary.

